

# DELHI PUBLIC SCHOOL HATHRAS SUMMER HOLIDAY HOMEWORK SESSION:2024-25

CLASS: I



**Dear Parents** 

## **Greetings from DPS Hathras!**

As summer vacation approaches, offering a much-needed break from routine classes, the faculty at DPS Hathras has designed an engaging and activity-based learning homework for the holidays. Through assigned homework, we aim to keep your child connected to learning during this time off. These projects are designed to be both enjoyable and educational, providing a fulfilling learning experience. While your child works on these projects, feel free to assist them as needed.

Wishing you and your family a memorable vacation together.

With Regards,

Ms. Neena Chaku

**Principal** 

# **General Instructions:**

- > It is mandatory to do the holiday homework of all the subjects. Marks will be awarded for the same.
- ➤ Make a thin notebook for English & Hindi handwriting. (Do alternatively)
- > Deposit Homework on the second day of reopening of the school.
- > Originality of the work will be appreciated.
- Project / Homework will be assessed on the basis of neatness, creativity and originality of ideas.
- All the students are required to revise the syllabus covered so far of all the subjects thoroughly.

### **ENGLISH**

- 1. Encourage your ward to use simple sentences, words and phrases in English at home as well.
- Make them practice the following sentences:
- May I go to play?
- May I go to the washroom?
- May I drink water?
- May I go to wash my hands?
- I have completed my work.
- I have finished my food.
- Mummy, may I help you in the kitchen?
- Mummy, I am hungry.
- Mummy, I am thirsty.
- Use of magic words like- excuse me, sorry, thank you and
- 2. Watch English movies like- Moana, Charlie and the Chocolate Factory, Toy Story, The Lion King etc.

### **Language Development**

- \* Encourage your child to converse in English.
- \* Choose any one object from your surroundings every day, let your child speak few lines on it to develop their speaking skills. We are positive that the combined endeavours shall bring about the desired all-around development of the child
- \* Use of magic words like- excuse me, sorry, thank you and please.
- 3.. Practice hand writing.
- 4. Paste the picture of your school and write five lines about it.
- 5. Practice the attached worksheets.
- 6. GREAT STORIES HAPPEN TO THOSE WHO CAN TELL THEM.

It's time now to foster the story telling skills of our young Dipsites. This summer choose any fairy tale from you tube, listen to the story four to five times and make a short video of yours narrating the story in your own words using props and your own creativity and send it to the class teacher.

A few fairy tales are given below (just for reference)

- 1. Cinderella
- 2. Snow white
- 3. The paper princess
- 4. The shoemaker and the elves
- 5 lines on the character you liked the most

# 7. ACTIVITY ( BOTTLE CAP ACTIVITY)



### **MATERIAL REQUIRED**

1 SHEET (BLUE) (FULL SIZE)

BOTTLE CAPS

SCISSOR

GLUE


GLITTER TUBE(GOLDEN, GREEN, RED)

ACRLYIC PAINT(BLUE, RED AND WHITE)


CRAFT PAPER

GOOGLY EYES

नीचे लिखी कविता याद कीजिए कोई एक व अपनी एक एक्शन के साथ कविता सुनते हुए वीडियो रिकॉर्ड कीजिए तथा अपनी शिक्षिका को भेजिए। (श्रवण- भाषण भाषायी कौशल)



व्यंजनो के बिंदुओं को जोड़कर चित्र पूरा कीजिए एवं रंग भरिए । (भाषण- पठन भाषायी कौशल)



# सप्ताह के दिन

कल आज कल

 कल था
 आज
 कल है

 ← सोमवार →
 ← मंगलवार →

 ← बुधवार →
 ← बुहस्पितवार →

 ← श्रुक्रवार →
 ← शिनवार →

### **MATHEMATICS**

- 1. Practice going for daily routine grocery shopping with your parents and calculate the amount you spent.
- 2.Prepare two list of food items you purchased with their price and calculate the total amount. (Paste in your scrapbook)
- 3. Learn tables 1To 5.

Practice worksheet given below.



#### **ADDITION GAME**

Skills Developed - Gross motor Skills, Social skills, Thinking skills, Cognitive skills. Practice makes perfect and we know that it's true when it comes to math.

So, let's practice addition with this fun "Paper Plate Addition Game". This fine motor Math facts activity is a hands-on way for kids to practice Addition. It's so easy to set up and lots of fun.

NOTE;-PLAY WITH FAMILY AND FRIENDS AND MAKE A SMALL VIDEO AND SEND IT TO YOUR TEACHER)

**Supplies Needed** –Paper Plate, Buttons, black marker and dice. How to make – Use black marker to draw a line across the centre of your plate. Next draw a line to divide the top half again. See the image for an illustration. Write a Plus sign between top part .

**How to Play** –Roll one dice, place that number of buttons in the first section of your plate. Roll the dice again. Place that number of buttons in the second section. Add the two sections together and put the correct number of buttons in the bottom half of the plate. Remove the buttons and play again ...



### **ENVIROMENTAL STUDIES**

1. What I did in this summer vacations?

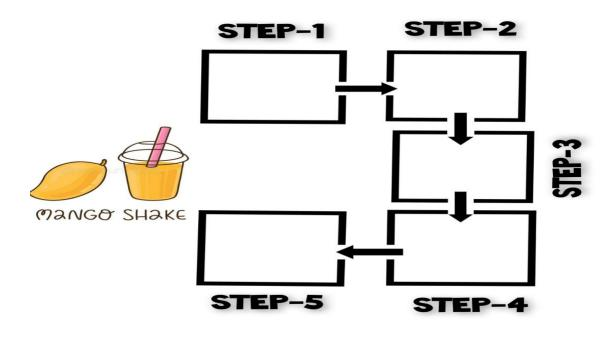
Kindly colour the sheets and write the details. (Cognitive)



## 2. Have you tried the yummillucious Mango shake???!!!

This summer try to make mango shake with the help of your mother and write the recipe of in the boxes given below.

It can be a mocktail or a desert also.



3. Make a small video on the places you visiting, during the summer holidays and send it to your teacher.



# 4. Family Birthdays



Records the birthdays of your family members in scrap book the birthdays should be in ascending order of age Youngest member of the family to the eldest member of the family) also paste picture of your family members.

